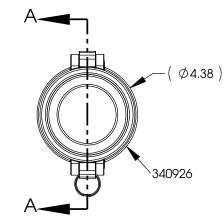
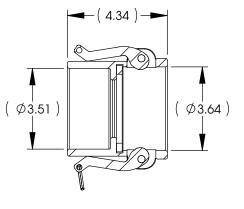
NOTES:

PURCHASED ASSEMBLY INCLUDES 1. FEMALE CAM LOCK FITTING WITH CAM LOCKS, SEAL, CHAIN, AND PLUG

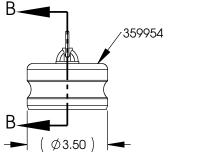
	REVISION HISTORY			
DATE	DESCRIPTION	ECN	DWR	APVD
8/14/2014	RELEASED TO PRODUCTION	ECN-SP-NP-17204	DAL	RW
4/30/2015	REMOVED (1) RING FROM LEVER	ECN-SP-DE-14671	SAB	JS
	8/14/2014	DATE DESCRIPTION 8/14/2014 RELEASED TO PRODUCTION	DATEDESCRIPTIONECN8/14/2014RELEASED TO PRODUCTIONECN-SP-NP-17204	DATEDESCRIPTIONECNDWR8/14/2014RELEASED TO PRODUCTIONECN-SP-NP-17204DAL

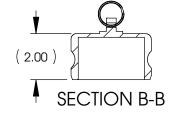
REFERENCE PART NUMBER IN ASSEMBLY 2. FOR FURTHER DETAILS





SECTION A-A





		ITTLE: 3 INCH Y-ABS COUPLER ASSEMBLY									
		UNLESS OTHERWISE SPECIFIED 1. ALL DIMENSIONS ARE IN INCHES BREAK SHARP EDGES & DEBURR 2. MATERIAL & FINISH TO BE AS NOTED		TOLERANCES (EXCEPT AS NOTED)		THE INFORMATION CONTAINED IN THIS DRAWING IS THE SOLE PROPERTY OF LIPPERT COMPONENTS, INC. ANY REPRODUCTION IN PART OR AS A WHOLE WITHOUT THE WRITTEN PERMISSION OF LIPPERT COMPONENTS, INC. IS PROHIBITED.					
REFERENCE NUMBER:	ABS		VITH AN APPROVED	DECIMAL .X ±.1		DWG, NO,		SIZE	DATE:		REV.
MATERIAL TYPE: SURFACE QUALITY:	Ab3	AND TESTED EQUI	VALENT	.XX ±.010		360578			08/14/2014		
DECIMAL:		FILLETS R.015	FINISH: 125	.XXX ±.005		360	5/8	A	SCALE:		В
FNSH GOOD WEIGHT:	0.969	THIRD ANGLE PROJECTION		FRACTIONAL ±1/16	LIPPERT	- 1:4					_
BLANK WEIGHT:					COMPONENTS"	DRAWN BY	CHECKED BY	A	PPROVED BY	SHEET 4	OF 4
BLANK SIZE:	incorrect BL X incorrect BW		\Box	ANGULAR ±1°		DAL	DAL			1	- 1

5/4/2015 T:33:26 PIM - - Published - 5/4/2015 T:33:25 PIVI